2023 Focused Update of the 2021 ESC Guidelines for the diagnosis and treatment of acute and chronic heart failure

Developed by the task force for the diagnosis and treatment of acute and chronic heart failure of the European Society of Cardiology (ESC)

With the special contribution of the Heart Failure Association (HFA) of the ESC

Authors/Task Force Members: Theresa A. McDonagh (1)*, (Chairperson) (United Kingdom), Marco Metra (1)*, (Chairperson) (Italy), Marianna Adamo (1)*, (Task Force Co-ordinator) (Italy), Roy S. Gardner (1)*, (Task Force Co-ordinator) (United Kingdom), Andreas Baumbach (1)* (United Kingdom), Michael Böhm (1)* (Germany), Haran Burri (1)* (Switzerland), Javed Butler (1)* (United States of America), Jelena Čelutkienė (1)* (Lithuania), Ovidiu Chioncel (1)* (Romania), John G.F. Cleland (1)* (United Kingdom), Maria Generosa Crespo-Leiro (1)* (Spain), Dimitrios Farmakis (1)* (Greece), Martine Gilard (1)* (France), Stephane Heymans (1)* (Netherlands), Arno W. Hoes (1)* (Netherlands), Tiny Jaarsma (1)* (Sweden), Ewa A. Jankowska (1)* (Poland), Mitja Lainscak (1)* (Slovenia), Carolyn S.P. Lam (1)* (Singapore), Alexander R. Lyon (1)* (United Kingdom), John J.V. McMurray (1)* (United Kingdom), Alexandre Mebazaa (1)* (France), Richard Mindham (1)* (United Kingdom), Claudio Muneretto (1)* (Italy), Massimo Francesco Piepoli (1)* (Italy), Susanna Price (1)* (United Kingdom), Giuseppe M.C. Rosano (United Kingdom), Frank Ruschitzka (1)* (Switzerland), Anne Kathrine Skibelund (Denmark), and ESC Scientific Document Group

Author/Task Force Member affiliations are listed in the Author information.

ESC Clinical Practice Guidelines (CPG) Committee: listed in the Appendix.

ESC subspecialty communities having participated in the development of this document:

Associations: Association of Cardiovascular Nursing & Allied Professions (ACNAP), Association for Acute CardioVascular Care (ACVC), European Association of Cardiovascular Imaging (EACVI), European Association of Preventive Cardiology (EAPC), European Association of Percutaneous Cardiovascular Interventions (EAPCI), European Heart Rhythm Association (EHRA), Heart Failure Association (HFA).

Councils: Council of Cardio-Oncology.

Working Groups: Cardiovascular Pharmacotherapy, Cardiovascular Surgery, Myocardial and Pericardial Diseases.

Patient Forum

^{*} Corresponding authors: Theresa A. McDonagh, Cardiology Department, King's College Hospital, Denmark Hill, London, SE5 9RS, United Kingdom. Tel: +44 203 299 325, E-mail: theresa.mcdonagh@kclacuk; Marco Metra, Institute of Cardiology, ASST Spedali Civili di Brescia and Department of Medical and Surgical Specialties, Radiological Sciences and Public Health, University of Brescia, Brescia, Italy. Tel: +39 303 07221, E-mail: marco.metra@unibs.it

[†] The two Chairpersons contributed equally to the document and are joint corresponding authors.

[‡] The two Task Force Co-ordinators contributed equally to the document.

Document Reviewers: Rudolf A. de Boer, (CPG Review Co-ordinator) (Netherlands), P. Christian Schulze, (CPG Review Co-ordinator) (Germany), Elena Arbelo (Spain), Jozef Bartunek (Belgium), Johann Bauersachs (Germany), Michael A. Borger (Germany), Sergio Buccheri (Sweden), Elisabetta Cerbai (Italy), Erwan Donal (France), Frank Edelmann (Germany), Gloria Färber (Germany), Bettina Heidecker (Germany), Borja Ibanez (Spain), Stefan James (Sweden), Lars Køber (Denmark), Konstantinos C. Koskinas (Switzerland), Josep Masip (Spain), John William McEvoy (Ireland), Robert Mentz (United States of America), Borislava Mihaylova (United Kingdom), Jacob Eifer Møller (Denmark), Wilfried Mullens (Belgium), Lis Neubeck (United Kingdom), Jens Cosedis Nielsen (Denmark), Agnes A. Pasquet (Belgium), Piotr Ponikowski (Poland), Eva Prescott (Denmark), Amina Rakisheva (Kazakhstan), Bianca Rocca (Italy), Xavier Rossello (Spain), Leyla Elif Sade (United States of America/Türkiye), Hannah Schaubroeck (Belgium), Elena Tessitore (Switzerland), Mariya Tokmakova (Bulgaria), Peter van der Meer (Netherlands), Isabelle C. Van Gelder (Netherlands), Mattias Van Heetvelde (Belgium), Christiaan Vrints (Belgium), Matthias Wilhelm (Switzerland), Adam Witkowski (Poland), and Katja Zeppenfeld (Netherlands)

All experts involved in the development of this Focused Update have submitted declarations of interest. These have been compiled in a report and simultaneously published in a supplementary document to the Focused Update. The report is also available on the ESC website www.escardio.org/guidelines

See the European Heart Journal online for supplementary documents that include evidence tables.

Keywords

Guidelines • Acute heart failure • Comorbidities • Chronic kidney disease hospitalization • Diagnosis • Ejection fraction • Heart failure • Multidisciplinary management • Natriuretic peptides • Neurohormonal antagonists • Pharmacotherapy • Prevention

Table of contents

1. Preamble	362
2. Introduction	363
3. Chronic heart failure	363
4. Acute heart failure	363
4.1. Medical therapy	363
4.1.1. Diuretics	363
4.1.2. Sodium-glucose co-transporter 2 inhibitors	363
4.2. Management strategies	363
4.2.1. Admission phase	363
4.2.2. Pre-discharge and early post-discharge phases	363
5. Comorbidities	363.
5.1. Chronic kidney disease and type 2 diabetes mellitus	363
5.1.1. Sodium-glucose co-transporter 2 inhibitors	363
5.1.2. Finerenone	363
5.2. Iron deficiency	363

Data availability statement	3637
'. Author information	3637
8. Appendix	3638
Defenses	2/20

Tables of Recommendations

Recommendation Table 1 — Recommendation for the treatment of patients with symptomatic heart failure with mildly reduced ejection	
fraction	3633
Recommendation Table 2 — Recommendation for the treatment of	
patients with symptomatic heart failure with preserved ejection	
fraction	3633
Recommendation Table 3 — Recommendation for pre-discharge	
and early post-discharge follow-up of patients hospitalized for acute	
heart failure	3635

Disclaimer. The ESC Guidelines and Focused Updates represent the views of the ESC and were produced after careful consideration of the scientific and medical knowledge and the evidence available at the time of their publication. The ESC is not responsible in the event of any contradiction, discrepancy and/or ambiguity between the ESC Guidelines and Focused Updates and any other official recommendations or guidelines issued by the relevant public health authorities, in particular in relation to good use of healthcare or therapeutic strategies. Health professionals are encouraged to take the ESC Guidelines and Focused Updates fully into account when exercising their clinical judgment, as well as in the determination and the implementation of preventive, diagnostic or therapeutic medical strategies; however, the ESC Guidelines and Focused Updates do not override, in any way whatsoever, the individual responsibility of health professionals to make appropriate and accurate decisions in consideration of each patient's health condition and in consultation with that patient and, where appropriate and/or necessary, the patient's caregiver. Nor do the ESC Guidelines and Focused Updates exempt health professionals from taking into full and careful consideration the relevant official updated recommendations or guidelines issued by the competent public health authorities, in order to manage each patient's case in light of the scientifically accepted data pursuant to their respective ethical and professional obligations. It is also the health professional's responsibility to verify the applicable rules and regulations relating to drugs and medical devices at the time of prescription.

This article is co-published with permission in the European Heart Journal and the European Journal of Heart Failure. All rights reserved. © The European Society of Cardiology 2023. The articles are identical except for stylistic differences in keeping with each journal's style. Either citation can be used when citing this article. For permissions, please e-mail: journals.permissions@oup.com

3629 **ESC** Guidelines Recommendation Table 4 — Recommendations for the prevention **EMPULSE** Empagliflozin in Patients Hospitalized with Acute

HF

LOE

management of iron deficiency in patients with heart failure 3637

of heart failure in patients with type 2 diabetes mellitus and chronic

Recommendation Table 5 — Recommendations for the

List of tables

kidney disease

Table 2 Levels of evidence Table 3 Definition of heart failure with reduced ejection fraction, mildly reduced ejection fraction, and preserved ejection fraction .. 3632

List of figures

Figure 1 Management of patients with heart failure with mildly Figure 2 Management of patients with heart failure with preserved

Abbreviations and acronyms

ACE-I Angiotensin-converting enzyme inhibitor **ADVOR** Acetazolamide in Decompensated Heart Failure with Volume Overload (trial) AFFIRM-AHF A Randomized Double-blind Placebo Controlled Trial Comparing the Effects of Intravenous Ferric Carboxymaltose on

Hospitalizations and Mortality in Iron Deficient Subjects Admitted for Acute Heart Failure (trial)

ARB Angiotensin receptor blocker

ARNI Angiotensin receptor-neprilysin inhibitor aRR Adjusted risk ratio

CI Confidence interval CKD Chronic kidney disease

CLOROTIC Combination of Loop Diuretics with

Hydrochlorothiazide in Acute Heart Failure

COACH Comparison of Outcomes and Access to Care

for Heart Failure (trial)

COR Class of recommendation CPG Clinical Practice Guidelines

CREDENCE Canagliflozin and Renal Events in Diabetes With Established Nephropathy Clinical

Evaluation (trial)

CV Cardiovascular

DAPA-HF

DAPA-CKD Dapagliflozin And Prevention of Adverse outcomes in Chronic Kidney Disease (trial)

Dapagliflozin And Prevention of Adverse

outcomes in Heart Failure (trial)

DELIVER Dapagliflozin Evaluation to Improve the LIVEs

of Patients with PReserved Ejection Fraction

Heart Failure (trial)

eGFR Estimated glomerular filtration rate

EMPA-KIDNEY EMPAgliflozin once daily to assess cardio-renal

outcomes in patients with chronic KIDNEY

disease (trial)

EMPEROR-Empagliflozin Outcome Trial in Patients with

Preserved Chronic Heart Failure with Preserved

Ejection (trial)

Heart Failure Who Have Been Stabilized (trial)

FSC European Society of Cardiology

FIDELIO-DKD Finerenone in Reducing Kidney Failure and

Disease Progression in Diabetic Kidney

Disease (trial)

FIGARO-DKD Finerenone in Reducing Cardiovascular

Mortality and Morbidity in Diabetic Kidney

Disease (trial) Heart failure

HFmrEF Heart failure with mildly reduced ejection

fraction

HFnEF Heart failure with normal ejection fraction **HFpEF** Heart failure with preserved ejection fraction **HFrEF** Heart failure with reduced ejection fraction

HR Hazard ratio

IRONMAN Effectiveness of Intravenous Iron Treatment

versus Standard Care in Patients with Heart

Failure and Iron Deficiency (trial)

i.v. Intravenous

KDIGO Kidney Disease: Improving Global Outcomes

Level of evidence

LVEF Left ventricular ejection fraction MRA Mineralocorticoid receptor antagonist NT-proBNP N-terminal pro-B-type natriuretic peptide

NYHA New York Heart Association

 $\bigcirc R$ Odds ratio

PIVOTAL Proactive IV Iron Therapy in Haemodialysis

Patients (trial)

REVIVED-BCIS2 Revascularization for Ischemic Ventricular

Dysfunction (trial)

RR Risk ratio

SCORED Effect of Sotagliflozin on Cardiovascular and

> Renal Events in Patients with Type 2 Diabetes and Moderate Renal Impairment Who Are at Cardiovascular Risk (trial)

SGLT2 Sodium-glucose co-transporter 2 STRONG-HF Safety, Tolerability and Efficacy of Rapid

Optimization, Helped by NT-proBNP Testing, of

Heart Failure Therapies (trial)

T2DM Type 2 diabetes mellitus

TRANSFORM-HF Torsemide Comparison with Furosemide for

Management of Heart Failure (trial)

TRILUMINATE Clinical Trial to Evaluate Cardiovascular Pivotal Outcomes in Patients Treated With the

Tricuspid Valve Repair System Pivotal (trial)

1. Preamble

Guidelines evaluate and summarize available evidence with the aim of assisting health professionals in proposing the best diagnostic or therapeutic approach for an individual patient with a given condition. Guidelines are intended for use by health professionals and the European Society of Cardiology (ESC) makes its Guidelines freely available.

ESC Guidelines do not override the individual responsibility of health professionals to make appropriate and accurate decisions in consideration of each patient's health condition and in consultation with that patient or the patient's caregiver where appropriate and/or necessary. It is also the health professional's responsibility to verify the rules and

regulations applicable in each country to drugs and devices at the time of prescription and, where appropriate, to respect the ethical rules of their profession.

ESC Guidelines represent the official position of the ESC on a given topic and are regularly updated. ESC Policies and Procedures for formulating and issuing ESC Guidelines can be found on the ESC website (https://www.escardio.org/Guidelines).

Interim Focused Updates are created when the publication of new evidence could influence clinical practice before the next full update of a guideline is published. This Focused Update provides new and revised recommendations for the 2021 ESC Guidelines for the diagnosis and treatment of acute and chronic heart failure. View the full 2021 ESC

Guidelines here: https://www.escardio.org/Guidelines/Clinical-Practice-Guidelines/Acute-and-Chronic-Heart-Failure.

The members of the Task Force were selected by the ESC to represent professionals involved with the medical care of patients with this pathology. The Task Force performed a critical evaluation of diagnostic and therapeutic approaches, including assessment of the risk-benefit ratio. The strength of every new or updated recommendation and the level of evidence supporting them were weighed and scored according to predefined scales as outlined below. The Task Force followed ESC voting procedures and all approved recommendations were subject to a vote and achieved at least 75% agreement among voting members.

Table 1 Classes of recommendations

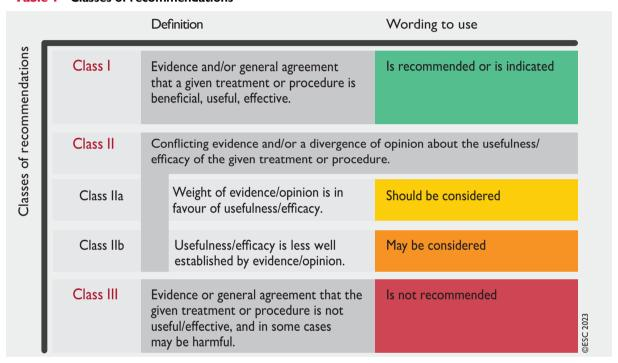


Table 2 Levels of evidence

Level of evidence A	Data derived from multiple randomized clinical trials or meta-analyses.	
Level of evidence B	Data derived from a single randomized clinical trial or large non-randomized studies.	
Level of evidence C	Consensus of opinion of the experts and/or small studies, retrospective studies, registries.	©ESC 2023

The experts of the writing and reviewing panels provided declaration of interest forms for all relationships that might be perceived as real or potential sources of conflicts of interest. Their declarations of interest were reviewed according to the ESC declaration of interest rules and can be found on the ESC website (http://www.escardio.org/guidelines) and have been compiled in a report published in a supplementary document with the guidelines. The Task Force received its entire financial support from the ESC without any involvement from the healthcare industry.

The ESC Clinical Practice Guidelines (CPG) Committee supervises and coordinates the preparation of new Guidelines and Focused Updates and is responsible for the approval process. ESC Guidelines and Focused Updates undergo extensive review by the CPG Committee and external experts, including members from across the whole of the ESC region and from relevant ESC Subspecialty Communities and National Cardiac Societies. After appropriate revisions, Guidelines and Focused Updates are signed off by all the experts involved in the Task Force. Finalized documents are signed off by the CPG Committee for publication in the European Heart Journal. This Focused Update was developed after careful consideration of the scientific and medical knowledge and the evidence available at the time of writing. Tables of evidence summarizing the findings of studies informing development of the Focused Update are included. The ESC warns readers that the technical language may be misinterpreted and declines any responsibility in this respect.

Off-label use of medication may be presented in this Focused Update if a sufficient level of evidence shows that it can be considered medically appropriate for a given condition. However, the final decisions concerning an individual patient must be made by the responsible health professional giving special consideration to:

- The specific situation of the patient. Unless otherwise provided for by national regulations, off-label use of medication should be limited to situations where it is in the patient's interest with regard to the quality, safety, and efficacy of care, and only after the patient has been informed and has provided consent.
- Country-specific health regulations, indications by governmental drug regulatory agencies, and the ethical rules to which health professionals are subject, where applicable.

2. Introduction

Since the publication of the 2021 ESC Guidelines for the diagnosis and treatment of acute and chronic heart failure (HF), ¹ there have been several randomized controlled trials that should change patient management ahead of the next scheduled full guidelines. This 2023 Focused Update addresses changes in recommendations for the treatment of HF because of this new evidence. New evidence was considered until 31 March 2023. All major randomized controlled clinical trials and meta-analyses were presented, discussed, and then voted upon for inclusion. Members with declared interests in specific topics were asked to abstain from voting on those topics. The trials were presented and discussed in detail before a consensus was reached about any possible classes of recommendations (COR) (*Table 1*) and levels of evidence (LOE) (*Table 2*) to be assigned.

The Task Force considered and discussed the following new trials and any meta-analyses including them: ADVOR (Acetazolamide in Decompensated Heart Failure with Volume Overload), ² CLOROTIC (Combination of Loop Diuretics with Hydrochlorothiazide in Acute Heart Failure), ³ COACH (Comparison of Outcomes and Access to

Care for Heart Failure), DAPA-CKD (Dapagliflozin And Prevention of Adverse outcomes in Chronic Kidney Disease),⁵ DELIVER (Dapagliflozin Evaluation to Improve the LIVEs of Patients with PReserved Ejection Fraction Heart Failure), 6 EMPA-KIDNEY (EMPAgliflozin once daily to assess cardio-renal outcomes in patients with chronic KIDNEY disease), EMPEROR-Preserved (Empagliflozin Outcome Trial in Patients with Chronic Heart Failure with Preserved Ejection Fraction), 8 EMPULSE (Empagliflozin in Patients Hospitalized with Acute Heart Failure Who Have Been Stabilized),9 FIDELIO-DKD (Finerenone in Reducing Kidney Failure and Disease Progression in Diabetic Kidney Disease), 10 FIGARO-DKD (Finerenone in Reducing Cardiovascular Mortality and Morbidity in Diabetic Kidney Disease), 11 IRONMAN (Effectiveness of Intravenous Iron Treatment versus Standard Care in Patients with Heart Failure and Iron Deficiency), 12 PIVOTAL (Proactive IV Iron Therapy in Haemodialysis Patients), 13,14 REVIVED-BCIS2 (Revascularization for Ischemic Ventricular Dysfunction), 15 STRONG-HF (Safety, Tolerability and Efficacy of Rapid Optimization, Helped by Testing, NT-proBNP Heart Failure Therapies), 16 of TRANSFORM-HF (Torsemide Comparison with Furosemide for Management of Heart Failure), ¹⁷ and TRILUMINATE Pivotal (Clinical Trial to Evaluate Cardiovascular Outcomes in Patients Treated With the Tricuspid Valve Repair System Pivotal). 18

Only results that would lead to new or changed class I/Ila recommendations were selected for inclusion in Recommendation Tables. Trials that would have an impact upon recommendations in other ESC Guidelines under preparation have not been included to avoid discordance. This is the case for REVIVED-BCIS2, which will be considered in the upcoming chronic coronary syndrome Guidelines.

In addition to selecting the trials to be included, the Task Force also discussed changing the description of HF with preserved ejection fraction (HFpEF) to HF with normal ejection fraction (HFnEF) and the left ventricular ejection fraction (LVEF) threshold for HFnEF. The Task Force ultimately decided to keep the term HFpEF and left any further changes in terminology to be considered in the next ESC HF Guidelines.

In assigning recommendations, as in the 2021 ESC HF Guidelines, the Task Force focused on the primary endpoints of trials. This means that, for most HF trials, effective treatments reduce the risk of the time to first occurrence of the composite of either HF hospitalization or cardiovascular (CV) death (the correct convention for describing such a composite). Of course, that does not mean each component is reduced individually. For total-event trials, where the primary composite outcome included total (first and repeat) HF hospitalizations and all CV deaths, the convention for describing this composite, i.e. and not or, was used. Once again that does not mean that both components were reduced. All the new recommendations are additive to the recommendations of the 2021 ESC HF Guidelines and changed recommendations substitute those of the 2021 ESC HF Guidelines.

After due deliberation, the Task Force decided to update recommendations for the following sections of the 2021 ESC HF Guidelines:

- Chronic HF: HF with mildly reduced ejection fraction (HFmrEF) and HFpEF
- Acute HF
- · Comorbidities and prevention of HF.

3. Chronic heart failure

The original 2021 ESC HF Guidelines adopted the classification of chronic HF according to LVEF (*Table 3*).

Table 3 Definition of heart failure with reduced ejection fraction, mildly reduced ejection fraction, and preserved ejection fraction

Type of	HF	HFrEF	HFmrEF	HFpEF
Criteria	1	Symptoms ± signs ^a	Symptoms ± signs ^a	Symptoms ± signs ^a
	2	LVEF ≤40%	LVEF 41-49% ^b	LVEF ≥50%
	3	-	-	Objective evidence of cardiac structural and/or functional abnormalities consistent with
				the presence of LV diastolic dysfunction/raised LV filling pressures, including raised
				natriuretic peptides ^c

HF, heart failure; HFmrEF, heart failure with mildly reduced ejection fraction; HFpEF, heart failure with preserved ejection fraction; HFrEF, heart failure with reduced ejection fraction; LV, left ventricle; LVEF, left ventricular ejection fraction.

For those with HFmrEF, with LVEF between 41% and 49%, the Task Force made weak recommendations (COR IIb, LOE C) in the 2021 ESC HF Guidelines for the use of disease-modifying therapies that have class I evidence for use in HF with reduced ejection fraction (HFrEF). These were based on subgroup analyses of trials that were not specifically designed to focus on HFmrEF, including trials where the overall endpoints were statistically neutral. The Task Force made no recommendations for the use of sodium–glucose co-transporter 2 (SGLT2) inhibitors.¹

For those with HFpEF, the Task Force made no recommendations for the use of disease-modifying HFrEF therapies as clinical trials with angiotensin-converting enzyme inhibitors (ACE-I), angiotensin receptor blockers (ARB), mineralocorticoid receptor antagonists (MRA), and angiotensin receptor—neprilysin inhibitors (ARNI) failed to meet their primary endpoints. There were no published trials with SGLT2 inhibitors to consider at the time. ¹

Since then, two trials have become available with the SGLT2 inhibitors empagliflozin and dapagliflozin, in patients with HF and LVEF >40%, that justify an update in the recommendations for both HFmrEF and HFpEF.^{6,8}

The first trial to report was the EMPEROR-Preserved trial. It recruited 5988 patients with HF (New York Heart Association [NYHA] class II–IV) whose LVEF was >40% and who had raised plasma concentrations of N-terminal pro-B-type natriuretic peptide (NT-proBNP) (>300 pg/mL for those in sinus rhythm or >900 pg/mL for those in atrial fibrillation). They were randomized to empagliflozin (10 mg once daily) or placebo. The primary outcome was a composite of CV death or hospitalization for HF. At a median follow-up of 26.2 months, empagliflozin reduced the primary endpoint (hazard ratio [HR] 0.79, 95% confidence interval [CI] 0.69–0.90; P < .001). The effect was mainly driven by a reduction in HF hospitalizations with empagliflozin and there was no reduction in CV death. The effects were seen in patients with and without type 2 diabetes mellitus (T2DM). The majority of patients were on an ACE-I/ARB/ARNI (80%) and beta-blocker (86%) and 37% were on an MRA. The interval of the control of

A year later, the DELIVER trial reported on the effects of dapagliflozin (10 mg once daily) compared with placebo in 6263 patients with HF (NYHA class II–IV). Patients had to have an LVEF >40% at the time of recruitment, but those who previously had an LVEF \leq 40% that had improved to >40% were also enrolled. Outpatients and inpatients hospitalized for HF were eligible. An elevated concentrations of natriuretic

peptides were also a mandatory inclusion criterion (\geq 300 pg/mL in sinus rhythm or \geq 600 pg/mL in atrial fibrillation).

Dapagliflozin reduced the primary endpoint of CV death or worsening HF (HF hospitalization or urgent HF visit) (HR 0.82, 95% CI 0.73–0.92; P < .001). Once again, the principal effect was due to a reduction in worsening HF and there was no reduction in CV death. Dapagliflozin also improved symptom burden. The effects were independent of T2DM status. The efficacy of dapagliflozin was consistent in those who remained symptomatic, despite improved LVEF, suggesting that these patients may also benefit from SGLT2 inhibition. He benefit of dapagliflozin was also consistent across the range of LVEF studied. He background use of therapies for concomitant CV disease was high: 77% were on a loop diuretic, 77% were on an ACE-I/ARB/ARNI, 83% were on a beta-blocker, and 43% were on an MRA.

A subsequent aggregate data meta-analysis of the two trials confirmed a 20% reduction in the composite endpoint of CV death or first hospitalization for HF (HR 0.80, 95% CI 0.73–0.87; P < .001). CV death was not reduced significantly (HR 0.88, 95% CI 0.77–1.00; P = .052). HF hospitalization was reduced by 26% (HR 0.74, 95% CI 0.67–0.83; P < .001). There were consistent reductions in the primary endpoint across the LVEF range studied. Another individual patient data meta-analysis that incorporated data from DAPA-HF (Dapagliflozin And Prevention of Adverse outcomes in Heart Failure) in HFrEF with DELIVER confirmed that there was no evidence that the effect of dapagliflozin differed by ejection fraction. This also showed that dapagliflozin reduced the risk of death from CV causes (HR 0.86, 95% CI 0.76–0.97; P = .01).

The Task Force discussed the results of these trials in depth, focusing particularly on the fact that they both met their primary endpoints, but they did so by a reduction in HF hospitalizations and not CV death. The Task Force decided to make recommendations on the primary endpoints. That is consistent with all the recommendations made in the 2021 ESC HF Guidelines. The Task Force did not specify NT-proBNP thresholds for treatment, consistent with recommendations for other therapies in the original 2021 ESC HF Guidelines. However, it should be noted that, in the diagnostic algorithm for HF in the 2021 ESC HF Guidelines, raised concentrations of natriuretic peptides are usually implicit to that diagnosis. Taking these two trials into account, the following recommendations have been made for HFmrEF and HFpEF (see Figs 1 and 2, respectively).

^aSigns may not be present in the early stages of HF (especially in HFpEF) and in optimally treated patients.

^bFor the diagnosis of HFmrEF, the presence of other evidence of structural heart disease (e.g. increased left atrial size, LV hypertrophy, or echocardiographic measures of impaired LV filling) makes the diagnosis more likely.

^cFor the diagnosis of HFpEF, the greater the number of abnormalities present, the higher the likelihood of HFpEF.

Recommendation Table 1 — Recommendation for the treatment of patients with symptomatic heart failure with mildly reduced ejection fraction

Recommendation	Class ^a	Level ^b	
An SGLT2 inhibitor (dapagliflozin or empagliflozin) is			2023
recommended in patients with HFmrEF to reduce	ı	Α	SC
the risk of HF hospitalization or CV death. ^c 6,8			© Ш

CV, cardiovascular; HF, heart failure; HFmrEF, heart failure with mildly reduced ejection fraction; SGLT2, sodium–glucose co-transporter 2.

Recommendation Table 2 — Recommendation for the treatment of patients with symptomatic heart failure with preserved ejection fraction

Recommendation	Classa	Level ^b	
An SGLT2 inhibitor (dapagliflozin or empagliflozin) is			2023
recommended in patients with HFpEF to reduce the	1	Α	ESC 2
risk of HF hospitalization or CV death. ^c 6,8			⊚ E

CV, cardiovascular; HF, heart failure; HFpEF, heart failure with preserved ejection fraction; SGLT2, sodium–glucose co-transporter 2.

^cThis recommendation is based on the reduction of the primary composite endpoint used in the EMPEROR-Preserved and DELIVER trials and in a meta-analysis. However, it should be noted that there was a significant reduction only in HF hospitalizations and no reduction in CV death.

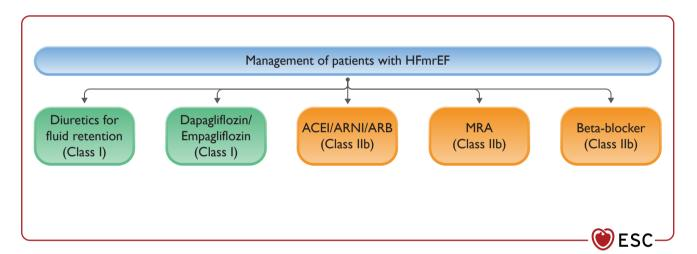


Figure 1 Management of patients with heart failure with mildly reduced ejection fraction. ACE-I, angiotensin-converting enzyme inhibitor; ARB, angiotensin receptor blocker; ARNI, angiotensin receptor—neprilysin inhibitor; HFmrEF, heart failure with mildly reduced ejection fraction; MRA, mineralocorticoid receptor antagonist.

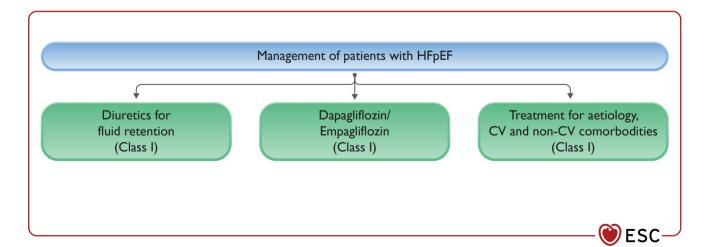


Figure 2 Management of patients with heart failure with preserved ejection fraction. CV, cardiovascular; HFpEF, heart failure with preserved ejection fraction.

^aClass of recommendation.

bLevel of evidence.

^cThis recommendation is based on the reduction of the primary composite endpoint used in the EMPEROR-Preserved and DELIVER trials and in a meta-analysis. However, it should be noted that there was a significant reduction only in HF hospitalizations and no reduction in CV death.

^aClass of recommendation.

bLevel of evidence.

4. Acute heart failure

Treatment of acute HF was outlined in the recent 2021 ESC HF Guidelines and a Heart Failure Association scientific statement on HF.^{1,25} Since these publications, trials have been conducted with diuretics, as well as on management strategies for patients with acute HF. The results are summarized here.

4.1. Medical therapy

4.1.1. Diuretics

ADVOR was a multicentre, randomized, parallel-group, double-blind, placebo-controlled trial that enrolled 519 patients with acute decompensated HF, clinical signs of volume overload (i.e. oedema, pleural effusion, or ascites), and an NT-proBNP level of >1000 pg/mL or a B-type natriuretic peptide level of >250 pg/mL. They were randomized to receive intravenous (i.v.) acetazolamide (500 mg once daily) or placebo added to standardized i.v. loop diuretic treatment.² The primary endpoint of successful decongestion, defined as the absence of signs of volume overload, within 3 days after randomization and without an indication for escalation of decongestive therapy, was achieved in 108 of 256 patients (42.2%) in the acetazolamide group and in 79 of 259 patients (30.5%) in the placebo group (risk ratio [RR] 1.46, 95% CI 1.17–1.82; P < .001). Rehospitalization for HF or all-cause death occurred in 76 patients (29.7%) in the acetazolamide group and in 72 patients (27.8%) in the placebo group (HR 1.07, 95% CI 0.78-1.48). Length of hospital stay was 1 day shorter with acetazolamide compared with placebo (8.8 [95% CI 8.0-9.5] vs. 9.9 [95% CI 9.1-10.8] days). No difference between the acetazolamide and placebo groups was found for other outcomes and adverse events.² Although these results may support the addition of acetazolamide to a standard diuretic regimen to aid decongestion, further data on outcomes and safety are needed.

The CLOROTIC trial enrolled 230 patients with acute HF and randomized them to oral hydrochlorothiazide (25-100 mg daily, depending on estimated glomerular filtration rate [eGFR]) or placebo, in addition to i.v. furosemide.³ The trial had two co-primary endpoints, change in body weight and change in patient-reported dyspnoea from baseline to 72 h after randomization. Patients on hydrochlorothiazide had a greater decrease in body weight at 72 h compared with those on placebo (-2.3 vs. -1.5 kg; adjusted estimated difference -1.14 kg, 95% CI -1.84 to -0.42 kg; P = .002). Changes in patientreported dyspnoea were similar between the two groups.³ An increase in serum creatinine occurred more frequently in patients on hydrochlorothiazide (46.5%) compared with those on placebo (17.2%) (P < .001). The rates of HF rehospitalization and all-cause death were similar between groups, as was length of stay.³ The lack of an impact on clinical outcomes precludes any recommendation in the current guideline update. Further data on outcomes and safety are needed.

4.1.2. Sodium–glucose co-transporter 2 inhibitors

EMPULSE tested the efficacy of the early initiation of empagliflozin in patients hospitalized for acute HF. The primary endpoint was 'clinical benefit', defined using a hierarchical composite of death from any cause, number of HF events, and time to first HF event, or a ≥ 5 point difference in change from baseline in the Kansas City Cardiomyopathy Questionnaire total symptom score at 90 days, assessed using the win-ratio method. HF events were defined as HF hospitalizations, urgent HF visits, and unplanned outpatient HF visits. An event was considered HF-related only if worsening signs and symptoms of HF were present and an intensification of therapy (defined as an increase in oral or i.v. diuretics, augmentation of a vasoactive

agent, or starting a mechanical or surgical intervention) was performed. Patients were randomized in hospital when clinically stable, with a median time from hospital admission to randomization of 3 days, and were treated for up to 90 days. The primary endpoint was achieved in more patients treated with empagliflozin compared with placebo (stratified win ratio 1.36, 95% CI 1.09–1.68; P = .0054). Efficacy was independent of LVEF and diabetes status. From a safety perspective, the rate of adverse events was similar between the two treatment groups.

These results are consistent with those shown for SGLT2 inhibitors in patients with chronic HF, regardless of LVEF, and also in those recently hospitalized for HF, once clinically stable. 9,26–28 Caution is, however, needed in patients with T2DM at risk of diabetic ketoacidosis, particularly those treated with insulin when carbohydrate intake is reduced or dose of insulin changed. 29 SGLT2 inhibitors are not indicated in patients with type 1 diabetes.

4.2. Management strategies

Two large trials have been published since the last guidelines: COACH and STRONG-HF.

4.2.1. Admission phase

The COACH trial was a cross-sectional, stepped-wedge, clusterrandomized trial including 5452 patients (2972 during the control phase and 2480 during the intervention phase) enrolled at 10 centres in Ontario, Canada. During the intervention phase, hospital staff used the Emergency Heart Failure Mortality Risk Grade 30 Day Mortality-ST Depression ('EHMRG30-ST') score to ascertain whether patients had a low, intermediate, or high risk of death within 7 days or within 30 days. The study protocol recommended that low-risk patients be discharged early (in ≤ 3 days) and be treated with standardized outpatient care up to 30-day follow-up, whereas it was advised that intermediate- and highrisk patients be admitted to the hospital. Although early discharge occurred at a similar rate in the intervention and control groups (57% vs. 58%), the trial was successful in showing a 12% reduction in the primary outcome of all-cause death or CV hospitalization in the interventional arm compared with the control arm (HR 0.88, 95% CI 0.78-0.99), consistent with a favourable effect of post-discharge care.⁴ The trial may need further confirmation multinationally before any recommendation on its approach can be offered in a guideline.

4.2.2. Pre-discharge and early post-discharge phases

The importance of pre-discharge and early post-discharge assessment in patients admitted to hospital for an episode of acute HF was already stressed in the original 2021 ESC HF Guidelines. The STRONG-HF trial recently showed the safety and efficacy of an approach based on starting and titrating oral medical therapy for HF within 2 days before anticipated hospital discharge and in follow-up visits occurring early after discharge. In this trial, 1078 patients hospitalized for acute HF, not already on full doses of evidence-based HF therapies, who were haemodynamically stable, with elevated NT-proBNP concentrations at screening (>2500 pg/mL), and a >10% decrease in concentration between screening and randomization, were randomly assigned, before discharge, to usual care or high-intensity care. Patients in the high-intensity care group received early and rapid intensification of oral HF treatment with ACE-I (or ARB) or ARNI, beta-blockers, and MRA. 16

The goal of the first titration visit, which occurred within 48 h before hospital discharge, was to reach at least half of the target doses of recommended medications. Titration to full target doses of oral therapies was attempted within 2 weeks after discharge, with appropriate safety

monitoring. Follow-up visits, including physical examination and laboratory evaluation, including NT-proBNP measurement, were performed at 1, 2, 3, and 6 weeks after randomization to assess the safety and tolerability of medical therapy. Patients assigned to high-intensity care were more likely to receive full doses of oral therapies than those in the usual care group (renin–angiotensin system inhibitors 55% vs. 2%, beta-blockers 49% vs. 4%, and MRA 84% vs. 46%). The trial was stopped early for benefit. The primary outcome of HF readmission or all-cause death at 180 days occurred in 15.2% of patients in the high-intensity care group and in 23.3% of patients in the usual care group (adjusted RR [aRR] 0.66, 95% CI 0.50–0.86; P = .0021). Readmissions for HF were reduced (aRR 0.56, 95% CI 0.38–0.81; P = .0011), whereas all-cause death by day 180 was not (aRR 0.84, 95% CI 0.56–1.26; P = .42). Similar rates of serious adverse events (16% vs. 17%) and fatal adverse events (5% vs. 6%) were reported in each group. 16

Based upon the results of STRONG-HF, high-intensity care for initiation and rapid up-titration of oral HF therapies and close follow-up in the first 6 weeks after discharge for an acute HF hospitalization is recommended to reduce HF readmission or all-cause death. During the follow-up visits, particular attention should be paid to symptoms and signs of congestion, blood pressure, heart rate, NT-proBNP values, potassium concentrations, and eGFR.

STRONG-HF has several limitations. First, the population was carefully selected, based on baseline NT-proBNP concentrations and their decline during hospitalization. Second, the majority of patients in the control group received less than half of full optimal doses of ACE-I/ARB/ARNI and beta-blockers, and, although similar to many real-world clinical settings, ^{30–33} their relative undertreatment may have favoured the high-intensity care arm. Third, the trial was initiated prior to current evidence and recommendations for SGLT2 inhibitors, which were not mandated in the protocol.

Recommendation Table 3 — Recommendation for pre-discharge and early post-discharge follow-up of patients hospitalized for acute heart failure

Recommendation	Class ^a	Level ^b	
An intensive strategy of initiation and rapid up-titration of evidence-based treatment before discharge and during frequent and careful follow-up visits in the first 6 weeks following a HF hospitalization is recommended to reduce the risk of HF rehospitalization or death. ^{c.d,e} 16	1	В	© ESC 2023

ACE-I, angiotensin-converting enzyme inhibitor; ARB, angiotensin receptor blocker; ARNI, angiotensin receptor—neprilysin inhibitor; CV, cardiovascular; HF, heart failure; HFmrEF, heart failure with mildly reduced ejection fraction; HFpEF, heart failure with preserved ejection fraction; HFrEF, heart failure with reduced ejection fraction; MRA, mineralocorticoid receptor antagonist; NT-proBNP, N-terminal pro-B-type natriuretic peptide.

^dThis recommendation is based on the reduction of the primary endpoint used in the STRONG-HF trial. However, it should be noted that there was a significant reduction only in HF hospitalization and no reduction in CV death or all-cause death alone and that these results were obtained in a specific patient population, not already on full doses of evidence-based HF therapies, who were haemodynamically stable, with elevated NT-proBNP concentrations at screening (>2500 pg/mL), and a >10% decrease in concentration between screening and randomization, according to the enrolment criteria. ^eAlthough STRONG-HF was based only on triple therapy with neurohormonal modulators, this recommendation also includes empagliflozin or dapagliflozin based on recent evidence. ^{6,8,9}

5. Comorbidities

5.1. Chronic kidney disease and type 2 diabetes mellitus

The 2021 ESC HF Guidelines gave recommendations for the prevention of HF in patients with diabetes. This update provides new recommendations for prevention of HF in patients with chronic kidney disease (CKD) and T2DM. $^{5.7,10,11,34,35}$

Previous trials have shown the effects of ARB in preventing HF events in patients with diabetic nephropathy. 36,37 Both the Kidney Disease: Improving Global Outcomes (KDIGO) and the 2022 American Diabetes Association Standards of Medical Care in Diabetes and KDIGO recommendations indicate treatment with an ACE-I or ARB for patients with CKD, diabetes, and hypertension or albuminuria. 38,39

5.1.1. Sodium-glucose co-transporter 2 inhibitors

Two randomized controlled trials, which were stopped early for efficacy, and a meta-analysis were recently published. DAPA-CKD was a multicentre, double-blind, placebo-controlled, randomized trial including both diabetic and non-diabetic patients with a urinary albumin-to-creatinine ratio ≥200 mg/g and an eGFR of 25-75 mL/ min/1.73 m², who were randomly assigned 1:1 to dapagliflozin 10 mg once daily or placebo. Overall, 468 of the 4304 patients enrolled (11%) had a history of HF. During a median follow-up of 2.4 years, a reduction in the primary outcome, a composite of sustained decline in eGFR of ≥50%, end-stage kidney disease, or kidney-related or CV death, was reduced by 39% by dapagliflozin compared with placebo (HR 0.61, 95% CI 0.51–0.72; P < .001). Also, the risk of the secondary outcome of HF hospitalization or CV death was decreased by dapagliflozin compared with placebo (HR 0.71, 95% CI 0.55-0.92; P = .009) with, however, a relatively small absolute risk reduction (4.6% vs. 6.4% with dapagliflozin vs. placebo).5

EMPA-KIDNEY enrolled a broader group of patients with CKD, compared with DAPA-CKD, including patients with eGFR 20–45 mL/min/1.73 m², even in the absence of albuminuria, or with an eGFR of 45–90 mL/min/1.73 m² and a urinary albumin-to-creatinine ratio \geq 200 mg/g. Patients were randomized 1:1 to empagliflozin 10 mg once daily or placebo. Overall, 658 of the 6609 patients enrolled (10%) had a history of HF. During a median follow-up of 2.0 years, a reduction in the primary composite endpoint of progression of kidney disease or CV death was observed. The risk of HF hospitalization or death for CV causes was not reduced significantly (HR 0.84, 95% CI 0.67–1.07; P=.15).

DAPA-CKD, EMPA-KIDNEY, CREDENCE^{39a} (Canagliflozin and Renal Events in Diabetes With Established Nephropathy Clinical Evaluation), and SCORED^{39b} (Effect of Sotagliflozin on Cardiovascular and Renal Events in Patients with Type 2 Diabetes and Moderate Renal Impairment Who Are at Cardiovascular Risk) were included with HF trials in a recent meta-analysis. 35 The reduction in HF hospitalizations and CV death was similar irrespective of a history of diabetes when both HF and CKD trials were included (HR 0.77, 95% CI 0.73–0.81 in patients with T2DM, and HR 0.79, 95% CI 0.72–0.87 in those without T2DM). However, results were not significant in patients without diabetes when only CKD trials were included (HR for HF hospitalizations and CV death of 0.74, 95% CI 0.66–0.82 in patients with T2DM, and HR of 0.95, 95% CI 0.65–1.40 in patients without T2DM).³⁵ Based on these results, SGLT2 inhibitors are recommended in patients with CKD and T2DM, and with the additional characteristics of the participants in these trials, including an eGFR >20–25 mL/min/1.73 m², to reduce the risk of HF hospitalization or CV death.

^aClass of recommendation.

bLevel of evidence.

^cIn STRONG-HF, the use of ACE-I/ARB/ARNI, beta-blockers, and MRA was evaluated in patients with HFrEF, HFmrEF, and HFpEF.

5.1.2. Finerenone

The selective, non-steroidal, MRA finerenone was tested in two trials in patients with diabetic kidney disease. The FIDELIO-DKD trial enrolled 5734 patients with a urinary albumin-to-creatinine ratio 30–300 mg/g, an eGFR 25-60 mL/min/1.73 m², and diabetic retinopathy, or a urinary albumin-to-creatinine ratio 300-5000 mg/g and an eGFR 25-75 mL/ min/1.73 m^{2.10} The primary outcome of the trial, assessed in a time-to-event analysis, was a composite of kidney failure, a sustained decrease of \geq 40% in the eGFR from baseline over a period of \geq 4 weeks, or death from renal causes. Kidney failure was defined as endstage kidney disease or an eGFR <15 mL/min/1.73 m²; end-stage kidney disease was defined as the initiation of long-term dialysis (for \geq 90 days) or kidney transplantation. The primary endpoint of the trial was reduced by finerenone compared with placebo by 18% (HR 0.82, 95% CI 0.73-0.93; P = .001), during a median follow-up of 2.6 years.¹⁰ There was no evidence of a reduction in HF hospitalizations with finerenone vs. placebo (HR 0.86, 95% CI 0.68-1.08), although finerenone was associated with a lower occurrence of the key secondary endpoint, a composite of CV death, non-fatal myocardial infarction, non-fatal stroke, and hospitalization for HF (HR 0.86, 95% CI 0.75-0.99; P = .03).¹⁰ Patients with HFrEF and NYHA class II-IV were excluded from the trial. However, patients with asymptomatic or NYHA class I HFrEF, or with HFmrEF or HFpEF, could be enrolled, so that 7.7% of the patients included had a history of HF. The effects of finerenone on the composite of CV and renal outcomes, including HF hospitalizations, were independent of a previous history of HF.³⁴

In the more recent FIGARO-DKD trial, the primary outcome, assessed in a time-to-event analysis, was a composite of death from CV causes, non-fatal myocardial infarction, non-fatal stroke, or hospitalization for HF.¹¹ The trial enrolled adult patients with T2DM and CKD treated with a renin-angiotensin system inhibitor at the maximum tolerated dose. CKD was defined according to one of two sets of criteria: persistent, moderately elevated albuminuria (urinary albumin-to-creatinine ratio 30 to <300 mg/g) and an eGFR 25-90 mL/min/1.73 m² (i.e. stage 2 to 4 CKD); or persistent, severely elevated albuminuria (urinary albumin-to-creatinine ratio 300-5000 mg/g) and an eGFR >60 mL/min/1.73 m² (i.e. stage 1 or 2 CKD). Patients were required to have a serum potassium level of ≤4.8 mmol/L at the time of screening. 11 The trial included 7437 patients randomly assigned to finerenone or placebo. 11 At a median follow-up of 3.4 years, the rate of the primary outcome, CV death, non-fatal myocardial infarction, non-fatal stroke, or HF hospitalization, was lower in the treatment arm compared with placebo (HR 0.87, 95% CI 0.76–0.98; P = .03). The benefit was driven by a numerically small, but statistically significant, lower incidence of HF hospitalization with finerenone vs. placebo (3.2% vs. 4.4%; HR 0.71, 95% CI 0.56-0.90), with no differences in CV death. 11 In both FIDELIO-DKD and FIGARO-DKD the occurrence of hyperkalaemia was higher in the finerenone group compared with the placebo group. However, the rate of adverse events was similar between the two arms.

A pre-specified individual patient-level, pooled analysis, including 13 026 patients with diabetic kidney disease followed for a median of 3.0 years from both the FIDELIO-DKD and FIGARO-DKD trials, showed a reduction in the composite CV outcome, including CV death, non-fatal stroke, non-fatal myocardial infarction, and HF hospitalizations, as well as in HF hospitalizations alone with finerenone vs. placebo (HR 0.86, 95% CI 0.78–0.95; P=.0018; and HR 0.78, 95% CI 0.66–0.92; P=.0030, respectively). Thus, finerenone is recommended for the prevention of HF hospitalization in patients with CKD and T2DM.

Recommendation Table 4 — Recommendations for the prevention of heart failure in patients with type 2 diabetes mellitus and chronic kidney disease

Recommendations	Class ^a	Level ^b	
In patients with T2DM and CKD, ^c SGLT2 inhibitors are recommended to reduce the risk of HF hospitalization or CV death. ³⁵	1	A	
In patients with T2DM and CKD, ^c finerenone is recommended to reduce the risk of HF hospitalization. ^{10,11,34,40}	1	A	© FSC 2023

CKD, chronic kidney disease; CV, cardiovascular; eGFR, estimated glomerular filtration rate; HF, heart failure; SGLT2, sodium–glucose co-transporter 2; T2DM, type 2 diabetes mellitus.

^aClass of recommendation.

bLevel of evidence.

°CKD was defined as follows: an eGFR 25–75 mL/min/1.73 m² and a urinary albumin-to-creatinine ratio \geq 200–5000 mg/g in DAPA-CKD; an eGFR 20–45 mL/min/1.73 m² or an eGFR 45–90 mL/min/1.73 m² with a urinary albumin-to-creatinine ratio \geq 200 mg/g in EMPA-KIDNEY; an eGFR 25–60 mL/min/1.73 m², a urinary albumin-to-creatinine ratio 30–300 mg/g, and diabetic retinopathy, or an eGFR 25–75 mL/min/1.73 m² and a urinary albumin-to-creatinine ratio 30–5000 mg/g, in FIDELIO-DKD; and an eGFR 25–90 mL/min/1.73 m² and a urinary albumin-to-creatinine ratio 30 to <300 mg/g, or an eGFR >60 mL/min/1.73 m² and a urinary albumin-to-creatinine ratio 300–5000 mg/g, in FIGARO-DKD. 11

5.2. Iron deficiency

Recommendations for the diagnosis and treatment of iron deficiency were given in the 2021 ESC HF Guidelines: COR I, LOE C for the diagnosis of iron deficiency, COR IIa, LOE A to improve HF symptoms, exercise capacity, and quality of life, and COR IIa, LOE B to reduce HF hospitalizations, for treatment with ferric carboxymaltose. ¹

A new trial, IRONMAN, has now been published. 12 This was a prospective, randomized, open-label, blinded-endpoint trial including patients with HF, LVEF ≤45%, and transferrin saturation <20% or serum ferritin <100 μg/L who were randomly allocated 1:1 to i.v. ferric derisomaltose or usual care. The patients included were mainly ambulatory, although 14% were enrolled during an HF hospitalization and 18% had an HF hospitalization in the previous 6 months. After a median follow-up of 2.7 years, the rate ratio for the primary endpoint, a composite of total (first and recurrent) HF hospitalizations and CV death, was 0.82 (95% CI 0.66–1.02; P = .070). Total hospital admissions for HF were not reduced significantly with ferric derisomaltose vs. usual care (16.7 vs. 20.9 per 100 patient-years; RR 0.80, 95% CI 0.62-1.03; P = .085). As in AFFIRM-AHF (A Randomized Double-blind Placebo Controlled Trial Comparing the Effects of Intravenous Ferric Carboxymaltose on Hospitalizations and Mortality in Iron Deficient Subjects Admitted for Acute Heart Failure), 41 a pre-specified COVID-19 analysis, censoring follow-up on September 2020, showed a reduction in the risk of the primary endpoint with ferric derisomaltose vs. control (HR 0.76, 95% CI 0.58–1.00; P = .047). There was a statistically borderline improvement in the Minnesota Living with Heart Failure Questionnaire score with ferric derisomaltose (between treatment difference -3.33, 95% CI -6.67 to 0.00; P = .050), but no difference in EQ-5D visual analogue scale or EQ-5D index. 12 Some of these findings in secondary outcomes might be explained by the lack of adjustment for multiple testing. 42 Safety endpoints, i.e. death and hospitalization due to infection, did not differ between the two arms. 12

These results have been included in meta-analyses of the randomized controlled trials comparing the effects of i.v. iron therapy with standard of care or placebo in patients with HF and iron deficiency. $^{43-46}$ In the analysis by Graham et $al.^{44}$ including 10 trials with 3373 patients, i.v. iron reduced the composite of total HF hospitalizations and CV death (RR 0.75, 95% Cl 0.61–0.93; P < .01) and first HF hospitalization or CV death (odds ratio [OR] 0.72, 95% Cl 0.53–0.99; P = .04). There was no effect on CV (OR 0.86, 95% Cl 0.70–1.05; P = .14) or all-cause mortality (OR 0.93, 95% Cl 0.78–1.12; P = .47). Similar results were found in the other meta-analyses. 43,45,46 In the PIVOTAL trial, a high-dose i.v. iron regimen, compared with a low-dose regimen, reduced the occurrence of first and recurrent HF events in patients undergoing dialysis for end-stage CKD. 13,14

Based on trials and recent meta-analyses, $^{13,14,41,43,45-49}$ i.v. iron supplementation is now recommended in patients with HFrEF or HFmrEF, and iron deficiency, to improve symptoms and quality of life, and should be considered to reduce the risk of HF hospitalization. Iron deficiency was diagnosed by a low transferrin saturation (<20%) or a low serum ferritin concentration (<100 μ g/L). 12,41 Notably, in IRONMAN, patients were excluded if they had haemoglobin >13 g/dL (for women) and >14 g/dL (for men). 12 The new recommendations are shown below.

Recommendation Table 5 — Recommendations for the management of iron deficiency in patients with heart failure

Recommendations	Class ^a	Level ^b
Intravenous iron supplementation is recommended in symptomatic patients with HFrEF and HFmrEF, and iron deficiency, to alleviate HF symptoms and improve quality of life. ^c 12,41,47–49	1	A
Intravenous iron supplementation with ferric carboxymaltose or ferric derisomaltose should be considered in symptomatic patients with HFrEF and HFmrEF, and iron deficiency, to reduce the risk of HF hospitalization. ^c 12,41,43–46	lla	A

HF, heart failure; HFmrEF, heart failure with mildly reduced ejection fraction; HFrEF, heart failure with reduced ejection fraction.

6. Data availability statement

No new data were generated or analysed in support of this research.

7. Author information

Author/Task Force Member Affiliations: Marianna Adamo, ASST Spedali Civili di Brescia and Department of Medical and Surgical Specialties, Radiological Sciences and Public Health, University of Brescia, Institute of Cardiology, Brescia, Italy; Roy S. Gardner, Scottish National Advanced Heart Failure Service, Golden Jubilee National Hospital, Clydebank, Glasgow, United Kingdom; Andreas Baumbach, Queen Mary University of London, Barts Heart Center, London, United Kingdom; Michael Böhm, Internal Medicine Clinic III, Universitätsklinikum des Saarlandes, Homburg, Saar, Germany,

Internal Medicine Clinic III, Saarland University, Saarbrücken, Germany; Haran Burri, Cardiology Department, University Hospital of Geneva, Geneva, Switzerland; Javed Butler, Baylor Scott and White Research Institute, Baylor Scott and White Health, Dallas, TX, United States of America, Department of Medicine, University of Mississippi, Jackson, MS, United States of America; Jelena Čelutkienė, Clinic of Cardiac and Vascular Diseases, Vilnius University, Vilnius, Lithuania; Ovidiu Chioncel, ICCU, Emergency Institute for Cardiovascular Diseases 'Prof. Dr.C.C.Iliescu', Bucuresti, Romania, Department of Cardiology, University of Medicine Carol Davila, Bucuresti, Romania; John G.F. Cleland, British Heart Foundation Centre of Research Excellence, School of Cardiovascular and Metabolic Health, University of Glasgow, Glasgow, United Kingdom; Maria Generosa Crespo-Leiro, Cardiology, Complexo Hospitalario Universitario A Coruña (CHUAC), A Coruña, Spain, Physiotherapy, Medicine and Medical Sciences, University of A Coruña (UDC), A Coruña, Spain, Centro Investigación Biomédica en Red Cardiovascular (CIBERCV), Instituto de Salud Carlos III, Madrid, Spain; Dimitrios Farmakis, Second Department of Cardiology, Athens University Hospital Attikon, National and Kapodistrian University of Athens Medical School, Athens, Greece; Martine Gilard, Cardiology, INSERM UMR 1304 GETBO, Brest University, Brest, France; Stephane Heymans, Department of Cardiology, Cardiovascular Research Institute Maastricht, University of Maastricht, Maastricht, Netherlands, Department of Cardiovascular Sciences, Leuven University, Leuven, Belgium; Arno W. Hoes, Julius Center for Health Sciences and Primary Care, University Medical Center Utrecht, Utrecht University, Utrecht, Netherlands; Tiny Jaarsma, Department of Health Medicine, Caring Science, Linköping University, Linköping, Sweden, Department of Nursing Science, Julius Center, University Medical Center, Utrecht, Netherlands: A. Jankowska, Institute of Heart Diseases, Wroclaw Medical University, Poland, Institute of Heart Diseases, University Hospital in Wroclaw, Poland; Mitja Lainscak, Faculty of Medicine, University of Ljubljana, Ljubljana, Slovenia, Division of Cardiology, General Hospital Murska Sobota, Murska Sobota, Slovenia; Carolyn S.P. Lam, Cardiology, National Heart Centre of Singapore, Singapore, Singapore, Cardiovascular Academic Clinical Programme, Duke-National University of Singapore, Singapore, Singapore; Alexander R. Lyon, Cardio-Oncology Service, Royal Brompton Hospital, London, United Kingdom; John J.V. McMurray, BHF Cardiovascular Research Centre, University of Glasgow, Glasgow, United Kingdom; Alexandre Mebazaa, Faculté Santé, Université Paris Cité, Paris, France, Anesthesia and Critical care, Assistance Publique-Hôpitaux de Paris, Paris, France, MASCOT INSERM, Paris, France; Richard Mindham (United Kingdom), ESC Patient Forum, Sophia Antipolis, France, Claudio Muneretto, Cardiac Surgery, University of Brescia, ASST Spedali Civili, Brescia, Italy; Massimo Francesco Piepoli, Cardiology, IRCCS Policlinico San Donato, San Donato Milanese, Italy, Dipartimento di Scienze Biomediche per la Salute, University of Milan, Milan, Italy; Susanna Price, Cardiology and critical care, Royal Brompton and Harefield Hospitals, London, United Kingdom, National Heart and Lung Institute, Imperial College, London, United Kingdom; Giuseppe M.C. Rosano, Basic and Clinical Research, IRCCS San Raffaele Roma, Rome, Italy; Frank Ruschitzka, Department of Cardiology, University Hospital Zurich and University of Zurich, Zurich, Switzerland; and Anne Kathrine Skibelund (Denmark), ESC Patient Forum, Sophia Antipolis, France.

^aClass of recommendation.

^bLevel of evidence.

 $^{^{}c}$ Most of the evidence refers to patients with left ventricular ejection fraction \leq 45%.

8. Appendix

ESC Scientific Document Group

Includes Document Reviewers and ESC National Cardiac Societies. Document Reviewers: Rudolf A. de Boer (CPG Review Co-ordinator) (Netherlands), P. Christian Schulze (CPG Review Co-ordinator) (Germany), Elena Arbelo (Spain), Jozef Bartunek (Belgium), Johann Bauersachs (Germany), Michael A. Borger (Germany), Sergio Buccheri (Sweden), Elisabetta Cerbai (Italy), Erwan Donal (France), Frank Edelmann (Germany), Gloria Färber (Germany), Bettina Heidecker (Germany), Borja Ibanez (Spain), Stefan James (Sweden), Lars Køber (Denmark), Konstantinos C. Koskinas (Switzerland), Josep Masip (Spain), John William McEvoy (Ireland), Robert Mentz (United States of America), Borislava Mihaylova (United Kingdom), Jacob Eifer Møller (Denmark), Wilfried Mullens (Belgium), Lis Neubeck (United Kingdom), Jens Cosedis Nielsen (Denmark), Agnes A. Pasquet (Belgium), Piotr Ponikowski (Poland), Eva Prescott (Denmark), Amina Rakisheva (Kazakhstan), Bianca Rocca (Italy), Xavier Rossello (Spain), Leyla Elif Sade (United States of America / Türkiye), Hannah Schaubroeck (Belgium), Elena Tessitore (Switzerland), Mariya Tokmakova (Bulgaria), Peter van der Meer (Netherlands), Isabelle C. Van Gelder (Netherlands), Mattias Van Heetvelde (Belgium), Christiaan Vrints (Belgium), Matthias Wilhelm (Switzerland), Adam Witkowski (Poland), and Katja Zeppenfeld (Netherlands).

ESC National Cardiac Societies actively involved in the review process of the 2023 Focused Update of the 2021 ESC Guidelines for the diagnosis and treatment of acute and chronic heart failure: Albania: Albanian Society of Cardiology, Naltin Shuka; Algeria: Algerian Society of Cardiology, Mohammed Chettibi; Armenia: Armenian Cardiologists Association, Hamlet Hayrapetyan; Austria: Austrian Society of Cardiology, Noemi Pavo; Azerbaijan: Azerbaijan Society of Cardiology, Aysel Islamli; Belgiam: Belgian Society of Cardiology, Anne-Catherine Pouleur; Bosnia and Herzegovina: Association of Cardiologists of Bosnia and Herzegovina, Zumreta Kusljugic; Bulgaria: Bulgarian Society of Cardiology, Mariya Tokmakova; Croatia: Croatian Cardiac Society, Davor Milicic; Cyprus: Cyprus Society of Cardiology, Theodoros Christodoulides; Czechia: Czech Society of Cardiology, Filip Malek; Denmark: Danish Society of Cardiology, Lars Køber; Egypt: Egyptian Society of Cardiology, Mohamed Abdel Ghany Koriem; Estonia: Estonian Society of Cardiology, Pentti Põder; Finland: Finnish Cardiac Society, Johan Lassus; France: French Society of Cardiology, François Roubille; Georgia: Georgian Society of Cardiology, Vaja Agladze; Germany: German Cardiac Society, Stefan Frantz; Greece: Hellenic Society of Cardiology, Alexia Stavrati; Hungary: Hungarian Society of Cardiology, Annamaria Kosztin; Iceland: Icelandic Society of Cardiology, Inga Jóna Ingimarsdóttir; Ireland: Irish Cardiac Society, Patricia Campbell; Israel: Israel Heart Society, Tal Hasin; Italy: Italian Federation of Cardiology, Fabrizio Oliva; Kazakhstan: Association of Cardiologists of Kazakhstan, Nazipa Aidargaliyeva; Kosovo (Republic of): Kosovo Society of Cardiology, Gani Bajraktari; Kyrgyzstan: Kyrgyz Society of Cardiology, Erkin Mirrakhimov, Latvia: Latvian Society of Cardiology, Ginta Kamzola; Libya: Libyan Cardiac Society, Ali M. El Neihoum; Lithuania: Lithuanian Society of Cardiology, Diana Zaliaduonyte; Malta: Maltese Cardiac Society, Alice Moore; Moldova (Republic of): Moldavian Society of Cardiology, Eleonora Vataman; Montenegro: Montenegro Society of Cardiology, Aneta Boskovic; Moroccan Society of Cardiology, Mohamed Alami; Netherlands: Netherlands Society of

Cardiology, Olivier Manintveld; North Macedonia: The National Society of Cardiology of North Macedonia, Elizabeta Srbinovska Kostovska; Norway: Norwegian Society of Cardiology, Kaspar Broch; Poland: Polish Cardiac Society, Jadwiga Nessler; Portugal: Portuguese Society of Cardiology, Fatima Franco; Romania: Romanian Society of Cardiology, Bogdan A. Popescu; San Marino: San Marino Society of Cardiology, Marina Foscoli; Serbia: Cardiology Society of Serbia, Anastazija Stojsic Milosavljevic; Slovakia: Slovak Society of Cardiology, Eva Goncalvesova; Slovenia: Slovenian Society of Cardiology, Zlatko Fras; Spain: Spanish Society of Cardiology, Jose Gonzalez-Costello; Sweden: Swedish Society of Cardiology, Krister Lindmark; Switzerland: Swiss Society of Cardiology, Matthias Paul; Syrian Arab Republic: Syrian Cardiovascular Association, Abdulnasser Oudeh; Tunisia: Tunisian Society of Cardiology and Cardiovascular Surgery, Lilia Zakhama; **Türkiye:** Turkish Society of Cardiology, Ahmet Celik; Ukraine: Ukrainian Association of Cardiology, Leonid Voronkov; United Kingdom of Great Britain and Northern Ireland: British Cardiovascular Society, Andrew Clark; and Uzbekistan: Association of Cardiologists of Uzbekistan, Timur Abdullaev.

ESC Clinical Practice Guidelines (CPG) Committee: Eva Prescott (Chairperson) (Denmark), Stefan James (Co-Chairperson) (Sweden), Elena Arbelo (Spain), Colin Baigent (United Kingdom), Michael A. Borger (Germany), Sergio Buccheri (Sweden), Borja Ibanez (Spain), Lars Køber (Denmark), Konstantinos C. Koskinas (Switzerland), John William McEvoy (Ireland), Borislava Mihaylova (United Kingdom), Richard Mindham (United Kingdom), Lis Neubeck (United Kingdom), Jens Cosedis Nielsen (Denmark), Agnes A. Pasquet (Belgium), Amina Rakisheva (Kazakhstan), Bianca Rocca (Italy), Xavier Rossello (Spain), Ilonca Vaartjes (Netherlands), Christiaan Vrints (Belgium), Adam Witkowski (Poland), and Katja Zeppenfeld (Netherlands).

9. References

- McDonagh TA, Metra M, Adamo M, Gardner RS, Baumbach A, Böhm M, et al. 2021 ESC Guidelines for the diagnosis and treatment of acute and chronic heart failure. Eur Heart J 2021;42:3599–726. https://doi.org/10.1093/eurheartj/ehab368
- Mullens W, Dauw J, Martens P, Verbrugge FH, Nijst P, Meekers E, et al. Acetazolamide in acute decompensated heart failure with volume overload. N Engl J Med 2022;387: 1185–95. https://doi.org/10.1056/NEJMoa2203094
- Trullàs JC, Morales-Rull JL, Casado J, Carrera-Izquierdo M, Sánchez-Marteles M, Conde-Martel A, et al. Combining loop with thiazide diuretics for decompensated heart failure: the CLOROTIC trial. Eur Heart J 2023;44:411–21. https://doi.org/10.1093/ eurhearti/ehac689
- Lee DS, Straus SE, Farkouh ME, Austin PC, Taljaard M, Chong A, et al. Trial of an intervention to improve acute heart failure outcomes. N Engl J Med 2023;388:22–32. https://doi.org/10.1056/NEJMoa2211680
- Heerspink HJL, Stefansson BV, Correa-Rotter R, Chertow GM, Greene T, Hou FF, et al. Dapagliflozin in patients with chronic kidney disease. N Engl J Med 2020;383:1436–46. https://doi.org/10.1056/NEJMoa2024816
- Solomon SD, McMurray JJV, Claggett B, de Boer RA, DeMets D, Hernandez AF, et al. Dapagliflozin in heart failure with mildly reduced or preserved ejection fraction. N Engl J Med 2022;387:1089–98. https://doi.org/10.1056/NEJMoa2206286
- The EMPA-KIDNEY Collaborative Group. Empagliflozin in patients with chronic kidney disease. N Engl J Med 2023;388:117–27. https://doi.org/10.1056/NEJMoa2204233
- Anker SD, Butler J, Filippatos G, Ferreira JP, Bocchi E, Bohm M, et al. Empagliflozin in heart failure with a preserved ejection fraction. N Engl J Med 2021;385:1451–61. https://doi.org/10.1056/NEJMoa2107038
- Voors AA, Angermann CE, Teerlink JR, Collins SP, Kosiborod M, Biegus J, et al. The SGLT2 inhibitor empagliflozin in patients hospitalized for acute heart failure: a multinational randomized trial. Nat Med 2022;28:568–74. https://doi.org/10.1038/s41591-021-01659-1
- Bakris GL, Agarwal R, Anker SD, Pitt B, Ruilope LM, Rossing P, et al. Effect of finerenone on chronic kidney disease outcomes in type 2 diabetes. N Engl J Med 2020;383:2219–29. https://doi.org/10.1056/NEJMoa2025845

 Pitt B, Filippatos G, Agarwal R, Anker SD, Bakris GL, Rossing P, et al. Cardiovascular events with finerenone in kidney disease and type 2 diabetes. N Engl J Med 2021;385: 2252–63. https://doi.org/10.1056/NEJMoa2110956

- Kalra PR, Cleland JGF, Petrie MC, Thomson EA, Kalra PA, Squire IB, et al. Intravenous ferric derisomaltose in patients with heart failure and iron deficiency in the UK (IRONMAN): an investigator-initiated, prospective, randomised, open-label, blinded-endpoint trial. *Lancet* 2022;400:2199–209. https://doi.org/10.1016/S0140-6736(22)02083-9
- Macdougall IC, White C, Anker SD, Bhandari S, Farrington K, Kalra PA, et al. Intravenous iron in patients undergoing maintenance hemodialysis. N Engl J Med 2019;380:447–58. https://doi.org/10.1056/NEJMoa1810742
- Jhund PS, Petrie MC, Robertson M, Mark PB, MacDonald MR, Connolly E, et al. Heart failure hospitalization in adults receiving hemodialysis and the effect of intravenous iron therapy. *IACC Heart Fail* 2021;9:518–27. https://doi.org/10.1016/i.jchf.2021.04.005
- Perera D, Clayton T, O'Kane PD, Greenwood JP, Weerackody R, Ryan M, et al. Percutaneous revascularization for ischemic left ventricular dysfunction. N Engl J Med 2022;387:1351–60. https://doi.org/10.1056/NEJMoa2206606
- Mebazaa A, Davison B, Chioncel O, Cohen-Solal A, Diaz R, Filippatos G, et al. Safety, tolerability and efficacy of up-titration of guideline-directed medical therapies for acute heart failure (STRONG-HF): a multinational, open-label, randomised, trial. Lancet 2022; 400:1938–52. https://doi.org/10.1016/S0140-6736(22)02076-1
- Mentz RJ, Anstrom KJ, Eisenstein EL, Sapp S, Greene SJ, Morgan S, et al. Effect of torsemide vs furosemide after discharge on all-cause mortality in patients hospitalized with heart failure: the TRANSFORM-HF randomized clinical trial. JAMA 2023;329:214–23. https://doi.org/10.1001/jama.2022.23924
- Sorajja P, Whisenant B, Hamid N, Naik H, Makkar R, Tadros P, et al. Transcatheter repair for patients with tricuspid regurgitation. N Engl J Med 2023;388:1833–42. https://doi.org/10.1056/NEJMoa2300525
- Anker SD, Butler J, Filippatos G, Shahzeb Khan M, Ferreira JP, Bocchi E, et al. Baseline characteristics of patients with heart failure with preserved ejection fraction in the EMPEROR-Preserved trial. Eur J Heart Fail 2020;22:2383–92. https://doi.org/10.1002/ eihf.2064
- Solomon SD, de Boer RA, DeMets D, Hernandez AF, Inzucchi SE, Kosiborod MN, et al. Dapagliflozin in heart failure with preserved and mildly reduced ejection fraction: rationale and design of the DELIVER trial. Eur J Heart Fail 2021;23:1217–25. https://doi.org/10.1002/eihf 2249
- Solomon SD, Vaduganathan M, Claggett BL, de Boer RA, DeMets D, Hernandez AF, et al. Baseline characteristics of patients with HF with mildly reduced and preserved ejection fraction: DELIVER trial. JACC Heart Fail 2022;10:184–97. https://doi.org/10. 1016/j.jchf.2021.11.006
- Vardeny O, Fang JC, Desai AS, Jhund PS, Claggett B, Vaduganathan M, et al. Dapagliflozin in heart failure with improved ejection fraction: a prespecified analysis of the DELIVER trial. Nat Med 2022;28:2504–11. https://doi.org/10.1038/s41591-022-02102-9
- Jhund PS, Kondo T, Butt JH, Docherty KF, Claggett BL, Desai AS, et al. Dapagliflozin across the range of ejection fraction in patients with heart failure: a patient-level, pooled meta-analysis of DAPA-HF and DELIVER. Nat Med 2022;28:1956–64. https://doi.org/ 10.1038/s41591-022-01971-4
- Vaduganathan M, Docherty KF, Claggett BL, Jhund PS, de Boer RA, Hernandez AF, et al. SGLT-2 inhibitors in patients with heart failure: a comprehensive meta-analysis of five randomised controlled trials. *Lancet* 2022;400:757–67. https://doi.org/10.1016/S0140-6736(22)01429-5
- Masip J, Frank Peacok W, Arrigo M, Rossello X, Platz E, Cullen L, et al. Acute Heart Failure in the 2021 ESC Heart Failure Guidelines: a scientific statement from the Association for Acute CardioVascular Care (ACVC) of the European Society of Cardiology. Eur Heart J Acute Cardiovasc Care 2022;11:173–85. https://doi.org/10.1093/ehjacc/zuab122
- Cunningham JW, Vaduganathan M, Claggett BL, Kulac IJ, Desai AS, Jhund PS, et al. Dapagliflozin in patients recently hospitalized with heart failure and mildly reduced or preserved ejection fraction. J Am Coll Cardiol 2022;80:1302–10. https://doi.org/10. 1016/j.jacc.2022.07.021
- Bhatt DL, Szarek M, Steg PG, Cannon CP, Leiter LA, McGuire DK, et al. Sotagliflozin in patients with diabetes and recent worsening heart failure. N Engl J Med 2021;384: 117–28. https://doi.org/10.1056/NEJMoa2030183
- Tomasoni D, Fonarow GC, Adamo M, Anker SD, Butler J, Coats AJS, et al. Sodium—glucose co-transporter 2 inhibitors as an early, first-line therapy in patients with heart failure and reduced ejection fraction. Eur J Heart Fail 2022;24:431–41. https://doi.org/10.1002/ejhf.2397
- Liu J, Li L, Li S, Wang Y, Qin X, Deng K, et al. Sodium-glucose co-transporter-2 inhibitors and the risk of diabetic ketoacidosis in patients with type 2 diabetes: a systematic review and meta-analysis of randomized controlled trials. *Diabetes Obes Metab* 2020;22: 1619–27. https://doi.org/10.1111/dom.14075
- Fonarow GC, Albert NM, Curtis AB, Stough WG, Gheorghiade M, Heywood JT, et al. Improving evidence-based care for heart failure in outpatient cardiology practices: primary results of the registry to improve the use of evidence-based heart failure therapies in the outpatient setting (IMPROVE HF). Circulation 2010;122:585–96. https://doi.org/10.1161/CIRCULATIONAHA.109.934471
- Gheorghiade M, Albert NM, Curtis AB, Thomas Heywood J, McBride ML, Inge PJ, et al. Medication dosing in outpatients with heart failure after implementation of a practice-

- based performance improvement intervention: findings from IMPROVE HF. Congest Heart Fail 2012;**18**:9–17. https://doi.org/10.1111/j.1751-7133.2011.00250.x
- Greene SJ, Butler J, Albert NM, DeVore AD, Sharma PP, Duffy CI, et al. Medical therapy for heart failure with reduced ejection fraction: the CHAMP-HF registry. J Am Coll Cardiol 2018;72:351–66. https://doi.org/10.1016/j.jacc.2018.04.070
- Ouwerkerk W, Voors AA, Anker SD, Cleland JG, Dickstein K, Filippatos G, et al. Determinants and clinical outcome of uptitration of ACE-inhibitors and beta-blockers in patients with heart failure: a prospective European study. Eur Heart J 2017;38: 1883–90. https://doi.org/10.1093/eurheartj/ehx026
- 34. Filippatos G, Pitt B, Agarwal R, Farmakis D, Ruilope LM, Rossing P, et al. Finerenone in patients with chronic kidney disease and type 2 diabetes with and without heart failure: a prespecified subgroup analysis of the FIDELIO-DKD trial. Eur J Heart Fail 2022;24: 996–1005. https://doi.org/10.1002/ejhf.2469
- Nuffield Department of Population Health Renal Studies Group; SGLT2 inhibitor Meta-Analysis Cardio-Renal Trialists' Consortium. Impact of diabetes on the effects of sodium glucose co-transporter-2 inhibitors on kidney outcomes: collaborative meta-analysis of large placebo-controlled trials. Lancet 2022;400:1788–801. https:// doi.org/10.1016/S0140-6736(22)02074-8
- Brenner BM, Cooper ME, de Zeeuw D, Keane WF, Mitch WE, Parving HH, et al. Effects
 of losartan on renal and cardiovascular outcomes in patients with type 2 diabetes and
 nephropathy. N Engl J Med 2001;345:861–9. https://doi.org/10.1056/NEJMoa011161
- Lewis EJ, Hunsicker LG, Clarke WR, Berl T, Pohl MA, Lewis JB, et al. Renoprotective effect of the angiotensin-receptor antagonist irbesartan in patients with nephropathy due to type 2 diabetes. N Engl J Med 2001;345:851–60. https://doi.org/10.1056/NEJMoa011303
- de Boer IH, Khunti K, Sadusky T, Tuttle KR, Neumiller JJ, Rhee CM, et al. Diabetes management in chronic kidney disease: a consensus report by the American Diabetes Association (ADA) and Kidney Disease: Improving Global Outcomes (KDIGO). Diabetes Care 2022;45:3075–90. https://doi.org/10.2337/dci22-0027
- House AA, Wanner C, Sarnak MJ, Pina IL, McIntyre CW, Komenda P, et al. Heart failure in chronic kidney disease: conclusions from a kidney disease: improving global outcomes (KDIGO) controversies conference. Kidney Int 2019;95:1304–17. https://doi.org/10. 1016/j.kint.2019.02.022
- 39a. Perkovic V, Jardine MJ, Neal B, Bompoint S, Heerspink HJL, Charytan DM, Edwards R, Agarwal R, Bakris G, Bull S, Cannon CP, Capuano G, Chu PL, Zeeuw D De, Greene T, Levin A, Pollock C, Wheeler DC, Yavin Y, Zhang H, Zinman B, Meininger G, Brenner BM, Mahaffey KW. Canagliflozin and renal outcomes in type 2 diabetes and nephropathy. N Engl J Med 2019;380:2295–2306.
- 39b. Bhatt DL, Szarek M, Pitt B, Cannon CP, Leiter LA, McGuire DK, Lewis JB, Riddle MC, Inzucchi SE, Kosiborod MN, Cherney DZI, Dwyer JP, Scirica BM, Bailey CJ, Díaz R, Ray KK, Udell JA, Lopes RD, Lapuerta P, Steg PG. Sotagliflozin in Patients with Diabetes and Chronic Kidney Disease. N Engl J Med 2021;384:129–139.
- Agarwal R, Filippatos G, Pitt B, Anker SD, Rossing P, Joseph A, et al. Cardiovascular and kidney outcomes with finerenone in patients with type 2 diabetes and chronic kidney disease: the FIDELITY pooled analysis. Eur Heart J 2022;43:474–84. https://doi.org/10. 1093/eurheartj/ehab777
- Ponikowski P, Kirwan BA, Anker SD, McDonagh T, Dorobantu M, Drozdz J, et al. Ferric carboxymaltose for iron deficiency at discharge after acute heart failure: a multicentre, double-blind, randomised, controlled trial. *Lancet* 2020;396:1895–904. https://doi.org/ 10.1016/S0140-6736(20)32339-4
- Pocock SJ, Rossello X, Owen R, Collier TJ, Stone GW, Rockhold FW. Primary and secondary outcome reporting in randomized trials: JACC state-of-the-art review. J Am Coll Cardiol 2021;78:827–39. https://doi.org/10.1016/j.jacc.2021.06.024
- Salah HM, Savarese G, Rosano GMC, Ambrosy AP, Mentz RJ, Fudim M. Intravenous iron infusion in patients with heart failure: a systematic review and study-level meta-analysis. ESC Heart Fail 2023;10:1473–80. https://doi.org/10.1002/ehf2.14310
- 44. Graham FJ, Pellicori P, Kalra PR, Ford I, Bruzzese D, Cleland JGF. Intravenous iron in patients with heart failure and iron deficiency: an updated meta-analysis. *Eur J Heart Fail* 2023;**25**:528–37. https://doi.org/10.1002/ejhf.2810
- Vukadinovic D, Abdin A, Emrich I, Schulze PC, von Haehling S, Bohm M. Efficacy and safety of intravenous iron repletion in patients with heart failure: a systematic review and meta-analysis. Clin Res Cardiol 2023;112:954–66. https://doi.org/10.1007/s00392-023-02207-2
- 46. Anker SD, Khan MS, Butler J, von Haehling S, Jankowska EA, Ponikowski P, et al. Effect of intravenous iron replacement on recurrent heart failure hospitalizations and cardiovascular mortality in patients with heart failure and iron deficiency: a Bayesian meta-analysis. Eur J Heart Fail 2023. https://doi.org/10.1002/ejhf.2860
- Anker SD, Comin Colet J, Filippatos G, Willenheimer R, Dickstein K, Drexler H, et al. Ferric carboxymaltose in patients with heart failure and iron deficiency. N Engl J Med 2009;361:2436–48. https://doi.org/10.1056/NEJMoa0908355
- 48. Comin-Colet J, Lainscak M, Dickstein K, Filippatos GS, Johnson P, Luscher TF, et al. The effect of intravenous ferric carboxymaltose on health-related quality of life in patients with chronic heart failure and iron deficiency: a subanalysis of the FAIR-HF study. Eur Heart J 2013;34:30–8. https://doi.org/10.1093/eurheartj/ehr504
- Ponikowski P, van Veldhuisen DJ, Comin-Colet J, Ertl G, Komajda M, Mareev V, et al. Beneficial effects of long-term intravenous iron therapy with ferric carboxymaltose in patients with symptomatic heart failure and iron deficiency. Eur Heart J 2015;36: 657–68. https://doi.org/10.1093/eurheartj/ehu385